2020 ANNUAL REPORT



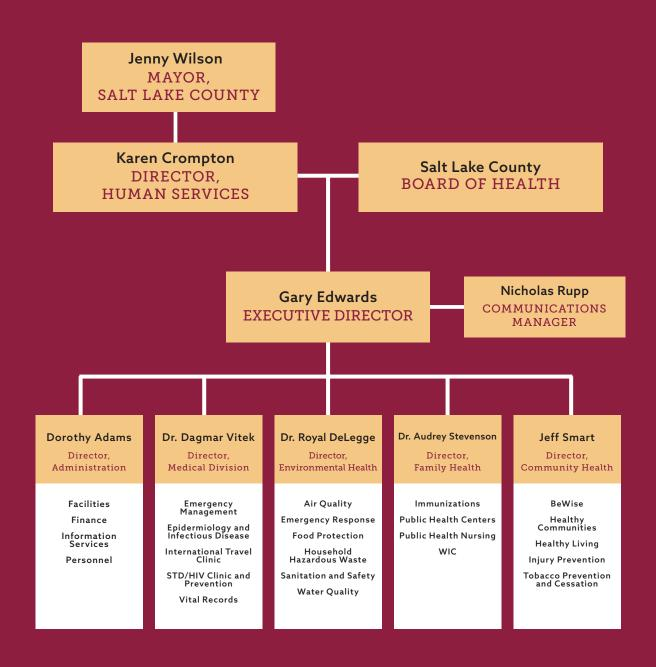










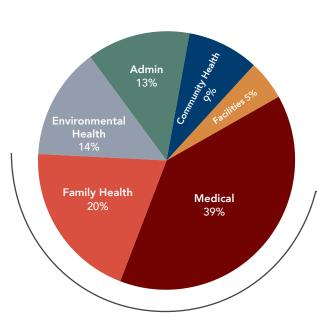


BOARD OF HEALTH

Russ Booth, Chair
Arlyn Bradshaw
Scott Brown
Michele Corigliano
Dr. William Cosgrove
Rylee Curtis
Robert Dahle
Kalina Duncan, 2nd Vice Chair

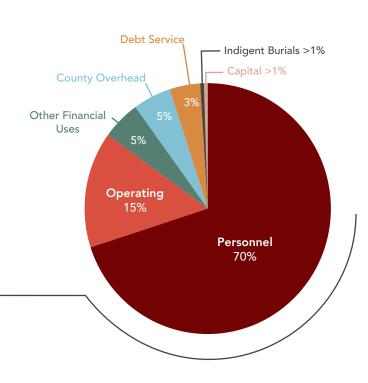
Roderic Land
Lavanya Mahate
Leticia Medina
Mollie Nordgren
Mimi Shen
Dr. Ruedi Tillmann
Dr. Dorothea Verbrugge, 1st Vice Chair

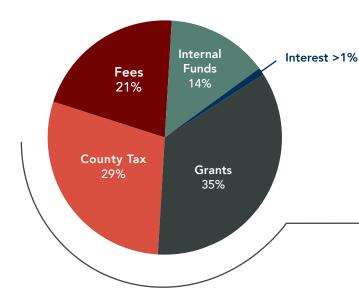
Finances



Admin	\$6,520,879		
Facilities	\$2,453,986		
Community Health	\$4,933,417		
Environmental Health	\$7,502,038		
Family Health	\$10,372,280		
Medical	\$20,372,371		
Total	\$52,154,971		

Personnel	\$36,919,886		
Operating	\$8,071,724		
County Overhead	\$2,568,602		
Debt Service	\$1,413,173		
Indigent Burials	\$129,050		
Capital	\$193,318		
Other Financing Uses	\$2,859,218		
Total	\$52,154,971		





Total	\$60,035,635
Internal Funds	\$8,500,929
Interest	\$180,988
Fees	\$12,611,213
Grants	\$21,277,406
County Tax	\$17,465,099

FEBRUARY

FEBRUARY 24 After receiving several emails from alarmed residents,

SLCoHD issues a statement that an Asian dance troupe based in NYC that is performing in coming weeks in SLC does not

pose a risk of COVID-19 to locals.

FEBRUARY 28 SLCoHD publishes "10 Things You Can Do

Now to Prepare for COVID-19".

MARCH

MARCH 4 Statement that it is not necessary to

hoard water or toilet paper.

MARCH 7 Mayor Wilson issues state of emergency

proclamation as a preparedness measure.

MARCH 12 First SLCo case. SLCoHD advises the county's five school

districts to postpone or cancel school-sponsored out-of-

state travel through at least mid-April.

MARCH 13 Four SLCo cases. Salt Lake County closes all facilities

except Salt Palace, Mountain America Expo Center, and SLCoHD Public Health Centers; this includes libraries, senior centers, recreation centers, theatres/cultural facilities, Clark

Planetarium, and Discovery Gateway.

MARCH 14 First community spread in Utah (Summit County). SLCoHD

announced 9 additional COVID cases in the county (bringing total to 14, including 3 children), including the county's first

school exposures.

MARCH 15 SLCo closes Salt Palace and Mountain America Expo

Center. Dr. Vitek holds media availability to discuss what the

community can do in response to COVID-19.

MARCH 16 Public Health Order 2020-01

MARCH 17 SLCoHD begins operating quarantine and isolation facilities

for people who do not have a place to stay after exposure or

a positive test.

MARCH 18 5.7 earthquake.

MARCH 19 Public Health Order 2020-02

MARCH 22 First Utah death (Davis County).

MARCH 23 Hundreds of people gathered in a large crowd at the

Salt Lake City International Airport to welcome 1,600 returning missionaries, prompting criticism from the

state government.

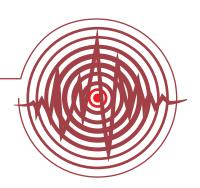
Testing becomes available to anyone with symptoms (previously only for those with travel

or confirmed exposures).

MARCH 24 All elective surgeries postponed.

MARCH 29 Public Health Order 2020-03





APRIL

APRIL 3 "Social Distancing for Utahns" graphic.

APRIL 4 First long-term care facility death in

the state occurs in SLCo.

APRIL 10 Public Health Order 2020-04

APRIL 12 ARUP Laboratories begin antibody testing.

APRIL 17 Public Health Order 2020-05

APRIL 30 Public Health Order 2020-06

MAY

MAY 27 The number of cases in the Hispanic community surpasses that of the supermajority white population.

JUNE

JUNE 26 Public Health Order 2020-11

JUNE 29 "How Not to Wear a Face Covering" campaign.


JULY

JULY 13 "Practice #SafeSix" graphic.

AUGUST

AUGUST 28

In response to a GRAMA request, SLCoHD releases worksite outbreak data showing that the workplaces with the most cases were in manufacturing, retail, construction, transportation, and food and beverage service.














SEPTEMBER

SEPTEMBER 8 After 10 days of in-person schooling in three of the county's five

school districts (and 15 days of in-person schooling in Murray) the department has identified 150 COVID cases and 34 outbreaks associated with K-12 schools. In addition, more than 1,700 people have been exposed to COVID in a school setting due to the 150 cases. SLCoHD issues a news release urging parents to keep sick or exposed

children home from school.

SEPTEMBER 24 Public Health Order 2020-14



OCTOBER

OCTOBER 16 University of Utah Hospital ICU reaches

"more than 100% capacity."

OCTOBER 26 Public Health Order 2020-15

NOVEMBER

Governor Herbert issues **NOVEMBER 8** statewide mask mandate.


NOVEMBER 9 "Real Stories" COVID media campaign

> highlights the personal impacts of COVID-19 by sharing the real experiences of Utahns, including survivors experiencing long-term side effects, healthcare workers, and people with other urgent health care needs impacted by hospital

constraints.

NOVEMBER 23 National attention for holiday social media

> campaign encouraging families to not gather and risk the lives of loved ones.







DECEMBER

DECEMBER 8 SLCoHD recognizes more than 100 frontline

volunteers for over 15,000 cumulative hours of community service as part of the pandemic

Over 90 healthcare workers receive the first **DECEMBER 15**

vaccine doses in the state.

DECEMBER 24 SLCoHD first vaccinates its employees.



108,240 COVID-19 CASES

8,969 cases per 100,000 population

4,352 HOSPITALIZATIONS

4,201 cases per 100,000

675 DEATHS

56 deaths per 100,000 population





























1,947 WORKSITE OUTBREAKS

134 LONG TERM CARE OUTBREAKS

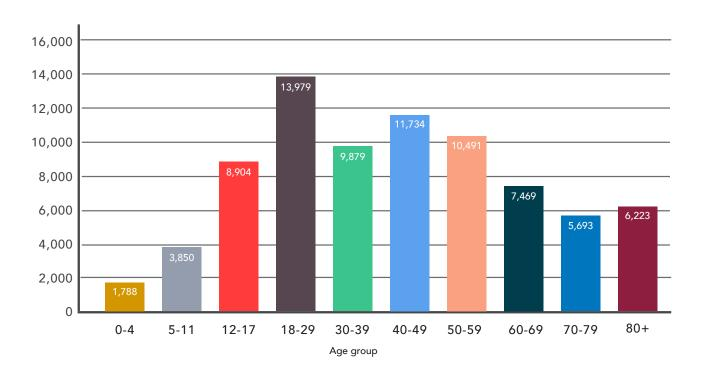
825 CASES IN INDIVIDUALS EXPERIENCING HOMELESSNESS

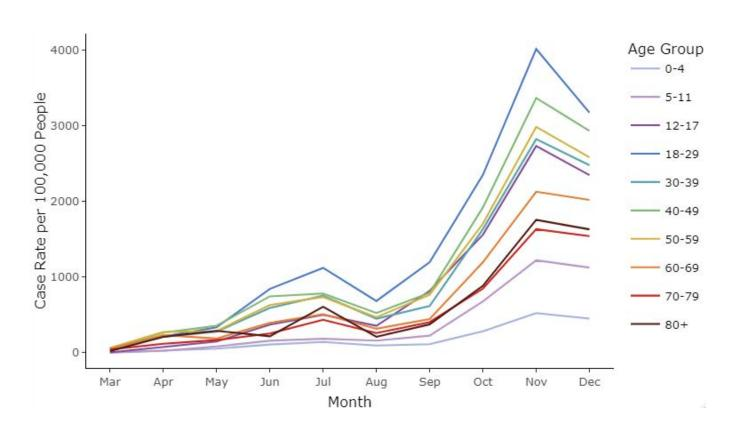
702 HOMELESS RESOURCE CENTER CASES

699 CASES IN CONGREGATE SETTINGS 66 Outbreaks

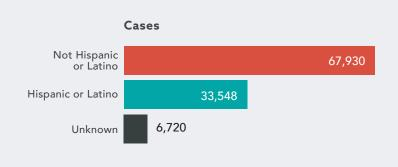
COVID-19 Cases by Age

Case Rate per 1,000 people

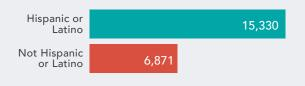




COVID-19 Cases by Ethnicity



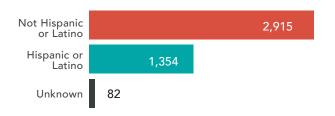
Case Rate per 100,000 Population



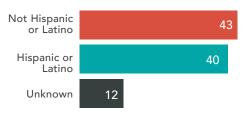


The COVID-19 case rate can be helpful in assessing to what extent the virus has impacted a community. It also is useful when comparing COVID-19's spread in different communities of different sizes.

Hospitalizations

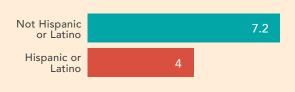


Hospitalization Rate per 1,000 Cases

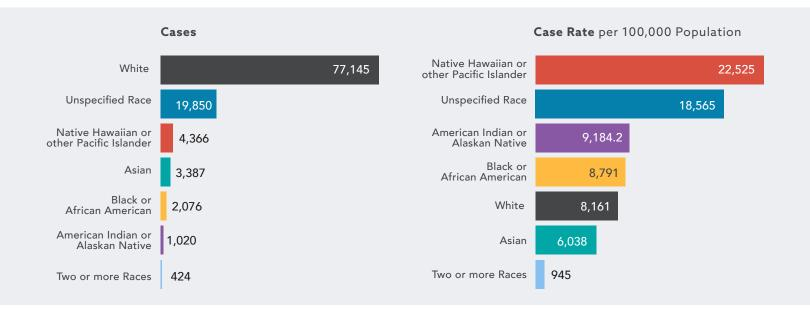




Case Fatality Rate per 1,000 cases



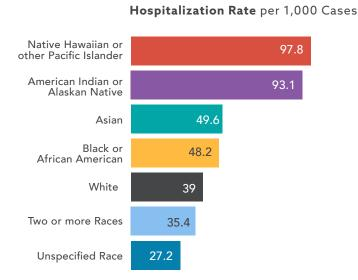
COVID-19 Cases by Race

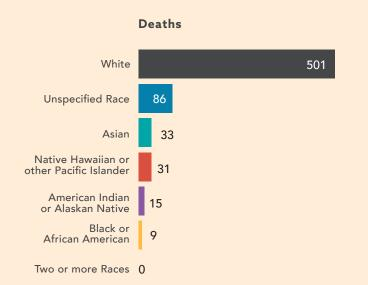


White 3,007 Unspecified Race 539 Native Hawaiian or other Pacific Islander 427 Asian 168 Black or African American 100 American Indian or Alaskan Native 95

15

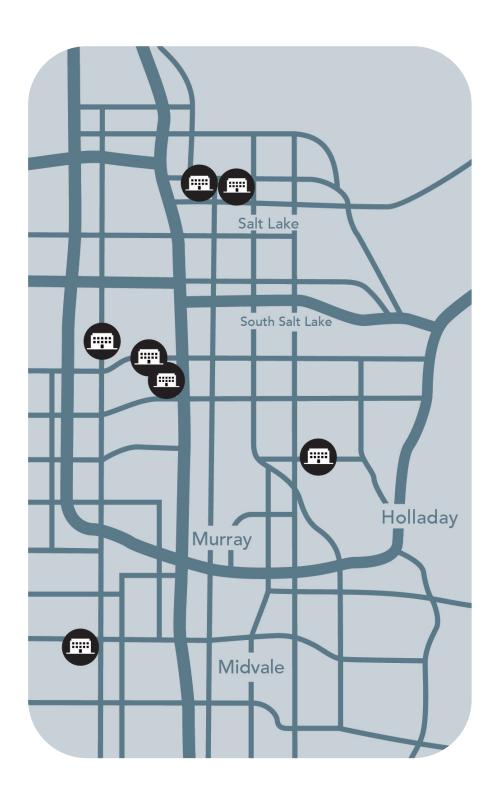
Two or more Races







Quarantine & Isolation Sites







1,800 Guests average per site



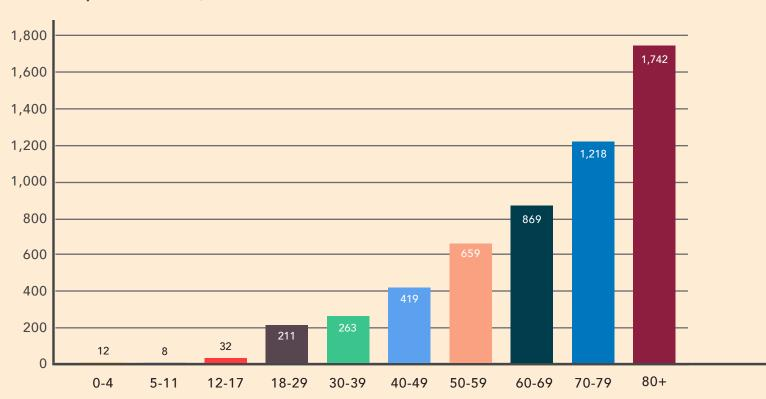
Guests received 3 meals per day totaling 37,800 meals distributed total



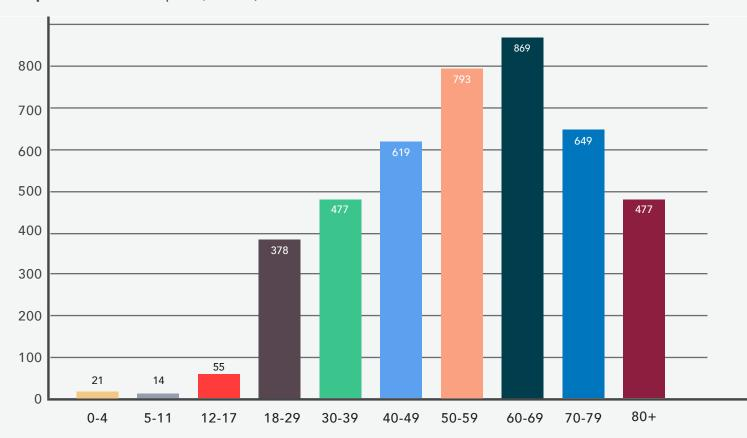
Each day, guests were provided with hygiene products, clothing, and basic health checks

COVID-19 Hospitalizations by Age

Total Hospitalizations: 4,352



Hospitalization Rate per 1,000: 5,433





COVID-19 tests

administered by SLCoHD

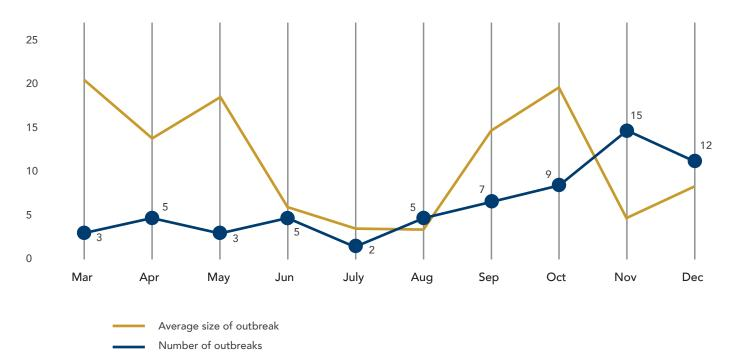


Salt Lake County Public Health Center 3,199 antigen 4,534 PCR

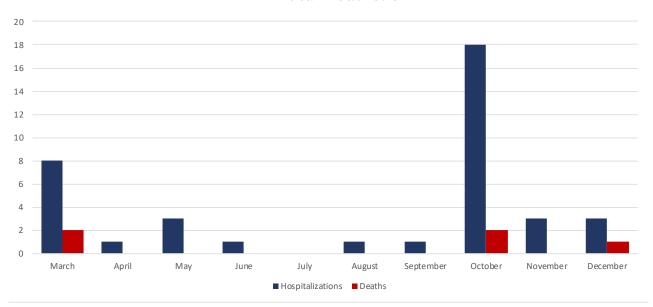


Salt Lake County Mobile Test Unit 1,183 antigen 27,440 PCR

Congregate Settings Total Outbreaks: 66



Congregate Settings
Total Hospitalizations: 39 Total Deaths: 5

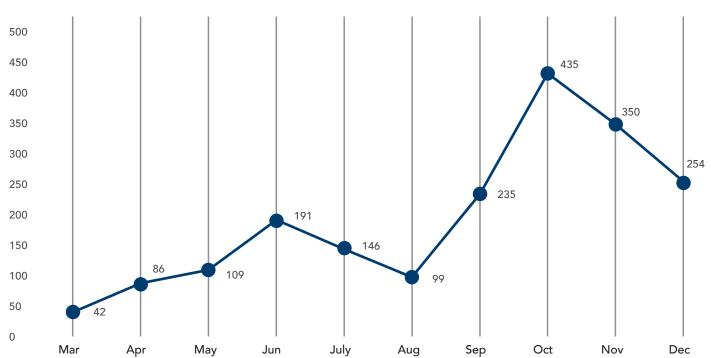




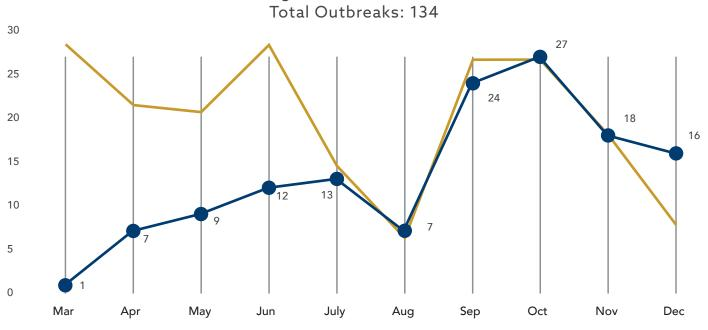
infected through industry outbreaks

Top Industry Outbreaks	Cases	Outbreaks	Hospitalizations	Total Workers
Administrative, Support, Waste Management and Remediation Services	297	61	9	50,781
All other manufacturing	2,562	296	87	49,491
Construction	877	207	25	40,877
Finance and Insurance	281	71	4	48,065
Food Manufacturing	792	77	29	5,645
Food Services and Drinking Places	899	272	25	45,446
Health Care and Social Assistance	366	82	15	66,939
Retail Trade	2,016	352	57	63,604
Transportation and Warehousing	1,628	91	40	34,626
Wholesale Trade	239	55	11	34,943
Totals	9,957	1,564	302	440,417

Worksite Total Outbreaks: 1,947



Long-term Care Facilities



Average size of outbreak Number of outbreaks



115 Community Partners

- 29 Contracted and Granted CBOs
- 48 Other community-based partners, including churches and mosques
- 14 School districts and charter/private schools
- 24 State/County/Local Governments, Councils, and Foreign Consulates



11 locations Starting September 8, 2020



10,949 masks distributed to community members and CBOs



2,763 boxes of food were delivered to 1.395 households.



Overall, 5,707 people benefitted from the CHW Food Distribution Program

Salt Lake County Health Department

FACILITIES



- Ellis R. Shipp **Public Health Center** 4535 South 5600 West West Valley City, UT 84120
- Environmental Health 788 East Woodoak Lane Murray, UT 84107
- Salt Lake **Public Health Center** 610 South 200 East Salt Lake City, UT 84111
- South Main **Public Health Center** 3690 South Main Street South Salt Lake, UT 84115

- Southeast Public **Health Center** 9340 South 700 East Sandy, UT 80470
- South Redwood **Public Health Center** 7971 South 1825 West West Jordan, UT 84088
- Travel Clinic 2001 S State Street Salt Lake City, UT 84190





Salt Lake County Health Department promotes and protects community and environmental health.

www.SaltLakeHealth.org