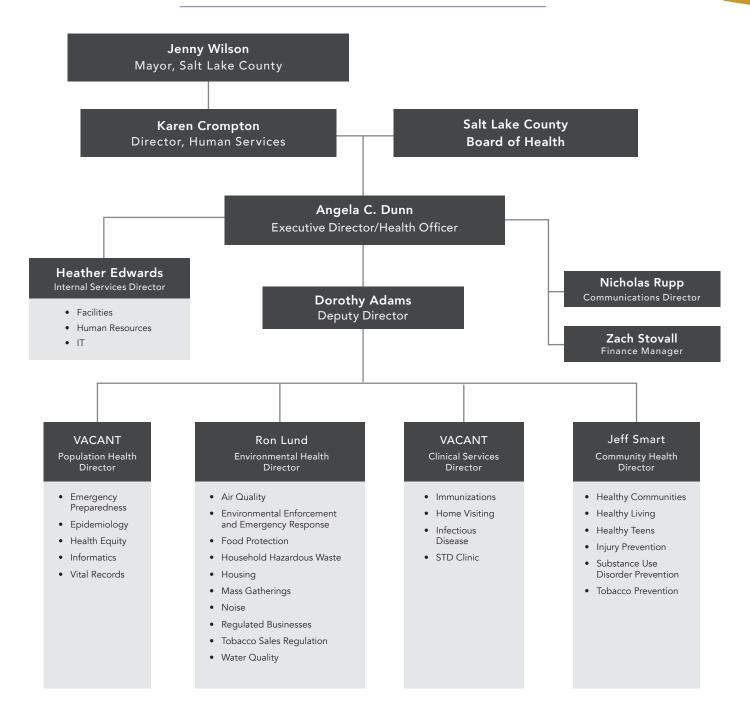


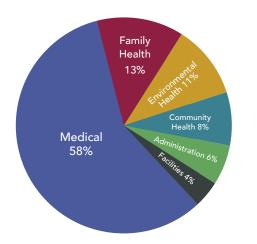
## 2021 Organization



#### BOARD OF HEALTH

- Stacey Bank Arlyn Bradshaw Michele Corigliano, 2nd Vice Chair Rylee Curtis Robert Dahle Kalina Duncan, 1st Vice Chair Dan Eckersley Kencee Graves
- Roderic Land Pimmie Lopez Leticia Medina Mollie Nordgren Dan Poulson Mimi Shen Dorothea Verbrugge, Chair

## Finances

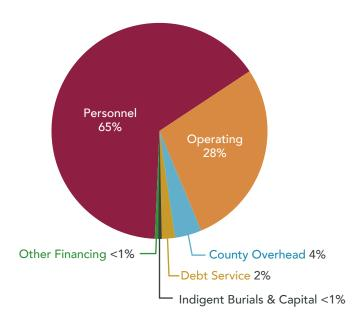


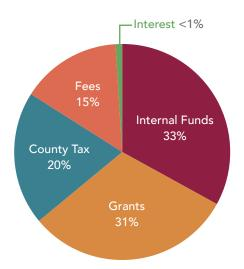
#### Expenses

Facilities	\$3,107,621	4%
Administration	\$4,723,867	6%
Community Health	\$6,294,351	8%
Environmental Health	\$9,116,377	11%
Family Health	\$10,229,528	13%
Medical	\$46,915,387	58%
Total	\$80,387,131	100%

#### Expenses

Personnel	\$52,405,649	65%
Operating	\$22,994,346	28%
County Overhead	\$3,215,170	4%
Debt Service	\$1,383,356	2%
Indigent Burials	\$107,850	<1%
Capital	\$192,050	<1%
Other Financing	\$88,711	<1%
Total	\$80,387,131	100%





#### Income

Internal Funds	\$30,747,356	33%
Grants	\$28,965,955	31%
County Tax	\$17,885,854	20%
Fees	\$14,374,226	15%
Interest	\$137,285	<1%
Total	\$92,110,716	100%

## 2021 Timeline

#### JANUARY

JANUARY 6	SLCoHD opens its first drive-thru mass vaccination site at Maverik Center and its first walk-in mass vaccination site at Redwood Recreation Center (both for nonhospital healthcare workers).	
JANUARY 7	SLCoHD begins vaccinating emergency responders like police officers and firefighters at agency-specific pop-up clinics (EMS first responders were already eligible for vaccine in December 2020 as healthcare workers).	
JANUARY 8	Utah announces that people 70 and older will be eligible for vaccine beginning January 18, joining healthcare workers (eligible since December 2020), first responders (eligible this week), and K–12 school employees (eligible next week).	
JANUARY 11	K–12 school employees become eligible for vaccine; Community Nursing Services (CNS) hosts district-specific clinics for school personnel.	
JANUARY 13	SLCoHD opens online scheduling for healthcare workers (who, to date, had been scheduling over the phone) and people 70+ for appointments beginning January 18 at Mountain American Expo Center (walk-in) and Maverik Center (drive-thru); tens of thousands of people—many more than are eligible for vaccine—overwhelm and crash the online system within minutes. Family members and friends of adults over 70 all tried logging on, usually multiple people for every eligible senior, so the system saw much more traffic than planned and could not keep up. By 9:00 a.m., the scheduling system was back online and by 10:00 a.m. over 15,000 people had made an appointment for between January 18 and February 28.	70+ and live   in SLCo?   Protect yourself   against COVID!   Vaccine   appointments   are available now.   Visit   SaltLakeHealth.org   to schedule.
JANUARY 15	SLCo establishes a waitlist (with online signup) for eligible people who could not get a vaccine appointment in the currently available block of appointments (January 18– February 28). By the end of the month, more than 55,000 people will sign up on the waitlist.	HEALTH DEPARTMENT
JANUARY 18 —	Utahns 70 and older become eligible for vaccine. SLCoHD opens Mountain American Expo Center (MAEC) in Sandy as a walk-through, second mass vaccination site, joining the Maverik Center drive-thru site.	Mobile Heal Center
JANUARY 19	SLCoHD has administered more than 21,000 vaccines in less than 3 weeks.	
JANUARY 27	SLCoHD begins using two "Mobile Health Center" RVs to — provide vaccines directly in communities.	

### FEBRUARY

FEBRUARY 4	The state announces that people 65+ and people 18+ with specific medical conditions will be eligible for vaccine on March 1.
FEBRUARY 8	SLCoHD opens the Salt Palace as a walk-through, third mass vaccination site, joining MAEC (walk-through) and Maverik Center (drive-thru).
FEBRUARY 16	SLCoHD launches the "This Is Our Shot" vaccination campaign. —
FEBRUARY 17	A major winter storm cancels all scheduled appointments at mass vaccination sites (MAEC, Maverik, Salt Palace) and moves them to the same time on Sunday, February 21.
FEBRUARY 18 —	SLCoHD begins using age-based phases to determine access to the COVID-19 vaccine registration form. People 69+ may make a vaccine appointment today, 68+ become eligible the next day, etc.
	Governor Cox unexpectedly announces that people 65+ are now eligible for vaccine immediately.
FEBRUARY 22	SLCoHD opens vaccine appointment scheduling for people in the county who are 65 and older.
FEBRUARY 23	Utah updates its public health order to continue masking indoors, implement "Test to Play" (requiring COVID testing for K-12 extracurricular activities), and "Test to Stay" (requiring testing of all K-12 students and staff when a school meets a particular case threshold).
FEBRUARY 24	SLCoHD begins running vaccine social media ads in languages identified as high priority by partner organizations (in addition to the routine English and Spanish): Arabic, Chinese, Portuguese, Samoan, Somali, Tongan, and Vietnamese.
Г	Utah announces that people 16+ with specific medical conditions
FEBRUARY 25 —	are now eligible for vaccine. Utahns may now get vaccinated in any county, regardless of where they live.
	SLCoHD begins scheduling vaccine appointments for people 55+ with qualifying medical conditions, with subsequent decades becoming eligible each day through March 1 (16+).







AGE		Eligible to schedule appointment on:
55+	(born on or before Feb 25, 1966)	Thursday, Feb 25 a
45+	(born on or before Feb 26, 1976)	Friday, Feb 26 at <u>n</u> .
35+	(born on or before Feb 27, 1986)	Saturday, Feb 27 at
25+	(born on or before Feb 28, 1996)	Sunday, Feb 28 at <u>r</u>
16+	(born on or before March 1, 2005)	<b>Monday,</b> Mar 1 at <u>r</u>

### MARCH

MARCH 4	SLCoHD opens vaccine appointments to everyone 50 and older, and adds additional qualifying medical conditions for people 16+.
MARCH 15	The Utah State Legislature passes (and governor signs) HB 294, Pandemic Emergency Powers, which will eliminate all COVID- related public health orders based on 3 specific metrics: case rates, ICU utilization, and vaccine dose allocation.
MARCH 18	Utah announces everyone 16 and older is eligible for vaccine beginning March 24.
MARCH 19	The Homecare & Hospice Association of Utah recognizes SLCoHD public health heroes with lawn signs delivered to SLCo Government Center.
MARCH 22	SLCoHD opens appointment scheduling for everyone 16+, with appointment availability beginning April 4.
MARCH 24	SLCoHD releases "Vax Facts" graphic comparing the three available COVID vaccines to help people choose the right vaccine for them.
	APRIL
APRIL 6	SLCoHD releases "I Took My Shot" social media profile frames.
APRIL 13	CDC and FDA pause use of Johnson & Johnson's Janssen vaccine due to rare but serious blood clot complications.
APRIL 15	People who have had COVID in the last 90 days may now be vaccinated.
APRIL 16	SLCoHD begins handing out "I got vaccinated against COVID-19" stickers in more than 10 different languages.
APRIL 20	The Salt Lake County Board of Health announces that Dr. Angela C. Dunn will become SLCoHD's new executive director on June 1.
APRIL 23	CDC and FDA lift the pause on Johnson & Johnson vaccine.
	MAY
MAY 3	Vaccine appointments are no longer necessary at MAEC—walk-ins are welcome.
MAY 4	Utah eliminates all COVID public health orders based on the metrics outlined in HB 294 being met.
Γ	Utah issues public health order requiring masks in schools.
MAY 5 —	Appointments are no longer necessary for drive-thru vaccine at Maverik Center.

Pfizer vaccine receives emergency use authorization for people

Utah lifts the school mask order for the final week of the school

The Maverik Center mass test site closes after operating since June 2020. At its peak in November 2020, it processed 1,200+

The Salt Palace mass vaccination site closes. The site saw over

tests per day and provided over 30,000 tests in all.

72,000 people receive vaccine doses.

**MAY 10** 

**MAY 13** 

MAY 28

**MAY 29** 

ages 12–15.

year.









#### JUNE

JUNE 1 -

JUNE 26

Dr. Angela C. Dunn becomes executive director of Salt Lake County Health Department. Dr. Dunn and Gary Edwards will overlap for one month for a smooth transition.

SLCoHD's five Public Health Centers begin offering COVID vaccine.

The Maverik Center drive-thru mass vaccination site closes. The site provided over 147,000 doses total.

#### JULY

- JULY 2 Gary Edwards retires from his role as executive director of SLCoHD after 16 years with the department and 40 years in public health.
- JULY 12: The Mountain America Expo Center mass vaccination site closes. The site saw over 194,000 doses given.





Likelihood of transmission

No masks: VERY HIGH

Only uninfected rearing mask HIGH

Only carrier wearing mask: MEDIUM

Both vearing masks: LOW

Masks, 6 feet apart: VERY LOW

### AUGUST

	SLCoHD releases "Stop the Spread" COVID transmission —
AUGUST 6	infographic showing the likelihood of transmission in various mask scenarios.
AUGUST 11	SLCoHD issues a public health order requiring students attending kindergarten through grade 6 at a public, charter, or private school in Salt Lake County to wear a face covering that completely covers the nose and mouth when in any indoor area of the premises, on school-provided transportation, or attending an indoor school- sponsored activity, with some exceptions.
AUGUST 12	The Salt Lake County Council repeals the previous day's public health order.
AUGUST 13 -	The FDA revises the Emergency Use Authorizations for both Pfizer and Moderna to allow a third dose for people who are immunocompromised.
	UDOH releases new "Test to Stay" guidance for the school year.
AUGUST 17	CDC orders all school bus drivers and passengers to wear masks.
AUGUST 23	The Pfizer vaccine receives full use authorization from the FDA.
AUGUST 26	SLCoHD begins offering COVID vaccine and resources via door-to-door canvassing in neighborhoods with low vaccination rates and high transmission.

### SEPTEMBER


SEPTEMBER 7

SLCoHD begins offering free, public COVID testing at Salt Lake Public Health Center, Rose Park Elementary, and Thomas Jefferson Junior High in Kearns. FREE COVID TESTING Pruebas de COVID gratis

SEPTEMBER 27 Pfizer booster doses begin for eligible people.

#### OCTOBER

of high transmission.



SI	IGN	% FULLY VACCINATED
ଣ	LEO	70%
	AQUARIUS	67%
Ŷ	ARIES	59%
~	SAGITTARIUS	59%
ଡ଼	CANCER	58%
૪	TAURUS	56%
X	GEMINI	55%
<u>ದ</u>	LIBRA	54%
H	PISCES	51%
ጌ	CAPRICORN	51%
Πp	VIRGO	50%
m,	SCORPIO	46%









What's My Risk? This Holiday Season This guidance is for generally healthy people under 65 years old. If you are 65 or older or have an underlying health condition, raise the level of risk by one color for each situation.

	Small, private indoor gathering	Large, public indoor event	Outdoor gathering
Unvaccinated			9
If masks are required	9		N/A
Vaccinated > 6 months* ago, no booster	Ø		۲

## NOVEMBER

NOVEMBER 2

OCTOBER 5

OCTOBER 19

**OCTOBER 21** 

CDC expands Pfizer eligibility to children 5-11 years old.

SLCoHD delivers "Get the Facts" vaccine promotion posters

SLCoHD goes viral on social media (over 3 million views on

analyzing vaccination rates by zodiac sign.

as allows mixing and matching vaccine brands.

Twitter) and receives international media attention for its post

CDC recommends booster doses for Moderna and Janssen, as well

and clinician speaking point handouts to medical clinics in areas



and Moderna vaccines, at least 6 months after receiving the primary vaccinations, and of the Johnson and Johnson vaccine, at least 2 months after the primary vaccination, for all eligible adults 18 years and older.

FDA authorizes and CDC encourages single-dose boosters of Pfizer

SLCoHD releases booster shot comparison graphic showing the importance of boosters for extended protection.

**NOVEMBER 26** 

WHO classifies and names the Omicron variant.

DECEMBER

DECEMBER 3	Utah identifies first case of Omicron.
DECEMBER 6	SLCoHD continues offering COVID vaccine clinics at community locations throughout the county.
	FDA authorizes Pfizer boosters for people 16–17 years old.
DECEMBER 9	SLCoHD releases vaccine and booster eligibility graphic to help the public understand which vaccines and boosters are approved for whom.
	SLCoHD begins offering weekend COVID vaccine clinics at two sites in the county.
DECEMBER 22	SLCoHD releases "What's My Risk? This Holiday Season" infographic.
	CDC shortens isolation for people with COVID-19 from
DECEMBER 28	10 days to 5 days, if asymptomatic, followed by 5 days of wearing a mask when around others.

## **COVID-19 Vaccination**

## **Total Vaccines Administered**

Salt Lake County (regardless of provider)	1,789,169
First Dose	809,157
Second Dose	687,025
Booster Booster not widely available until late 2021	292,987

Salt Lake County Health Department	545,630
First Dose	268,500
Second Dose	235,097
Booster starting late 2021	42,033

Mobile

## OUTREACH CLINICS



91,435 doses given



at 2,990 outreach clinics



at 449 community locations

First Dose	49,094
Second Dose	26,488
Booster	15,853



## **Community Health Workers**



15 CBOs contracted and granted



11,016 masks distributed

EDUCATION







100 educational presentations given

**11** Spanish radio station interviews

7 virtual presentations with Elementary Schools



## CHW FOOD DISTRIBUTION

3,451 boxes of food were delivered to 1,024 households

Overall, 3,948 people benefitted from the CHW Food Distribution Program

## **COVID-19 Tests**

Salt Lake County (regardless of provider)	2,064,878
Antigen	791,892
PCR	1,272,986

Salt Lake County Health Department	46,667
Antigen	33,386
PCR	13,281

## COVID-19 confirmed cases

Confirmed cases 10,107 cases per 100,000	121,976
School cases 2021–2022 school year	23,627
Homeless Resource Centers	257*
Cases in individuals experiencing homelessness	222*

## COVID-19 confirmed outbreaks

Worksite	785
Long term care	147
Congregate settings	57

\*Note: Numbers related to homeless resource centers and people experiencing homelessness are an estimate and, due to surveillance limitations, there are many cases of COVID-19 in these populations that go unreported.

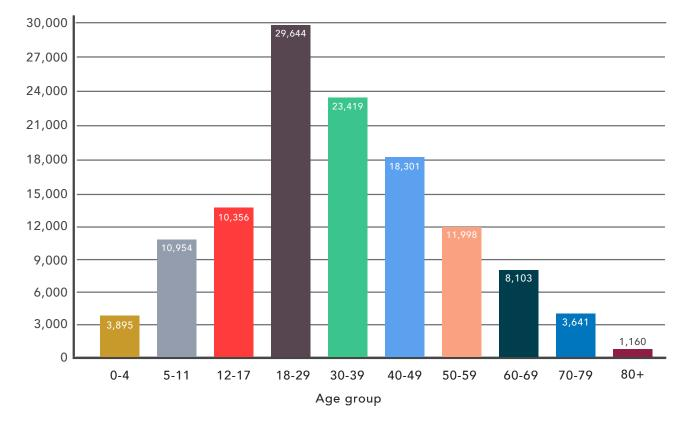
hospitalizations **4,896** 

406 deaths per 100,000 population

DEATHS CAUSED BY COVID **716** 

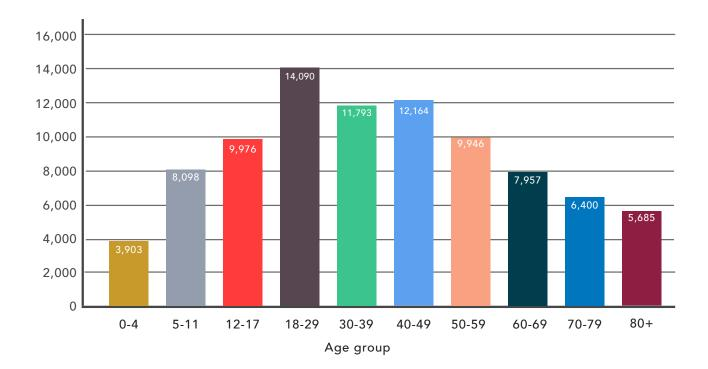
> 59 deaths per 100,000 population

## COVID-19 Cases by Age

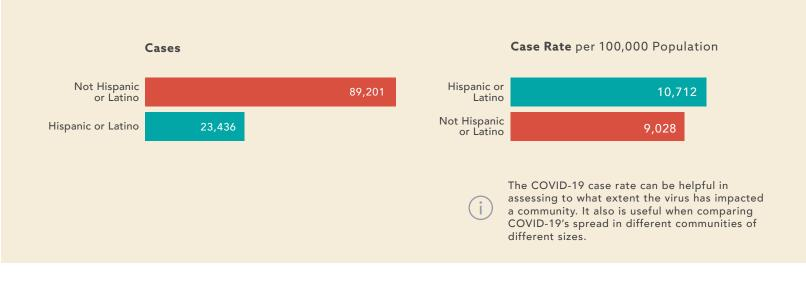


#### **Total Cases**





## COVID-19 Cases by Ethnicity



#### Hospitalizations




#### Hospitalization Rate per 1,000 Cases



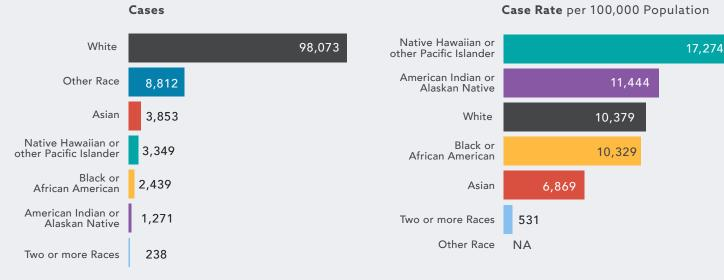
### Case Fatality Rate per 1,000 cases



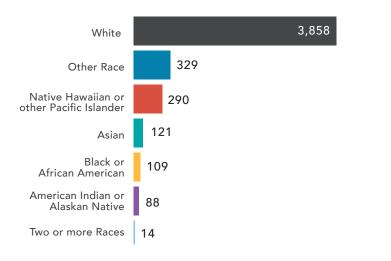
Deaths



## COVID-19 Cases by Race

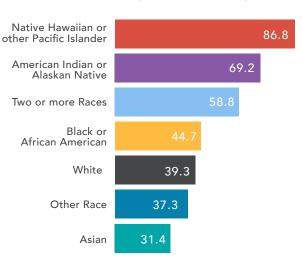


#### Hospitalizations

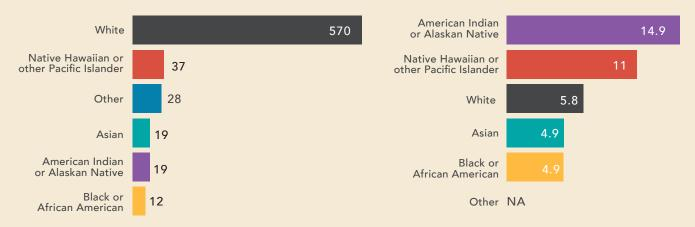


Deaths

#### Hospitalization Rate per 1,000 Cases

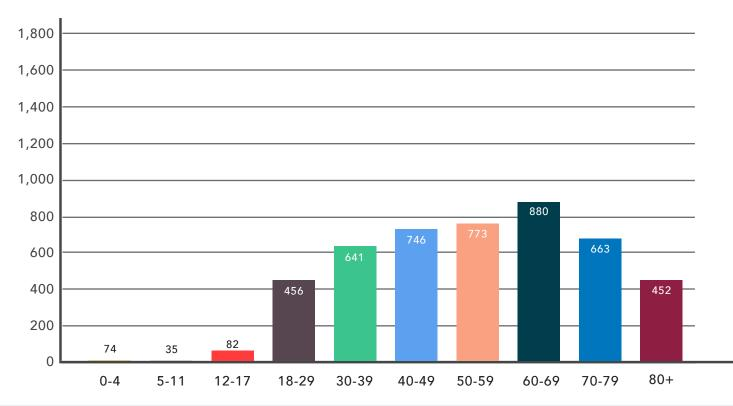


#### Case Fatality Rate per 1,000 cases

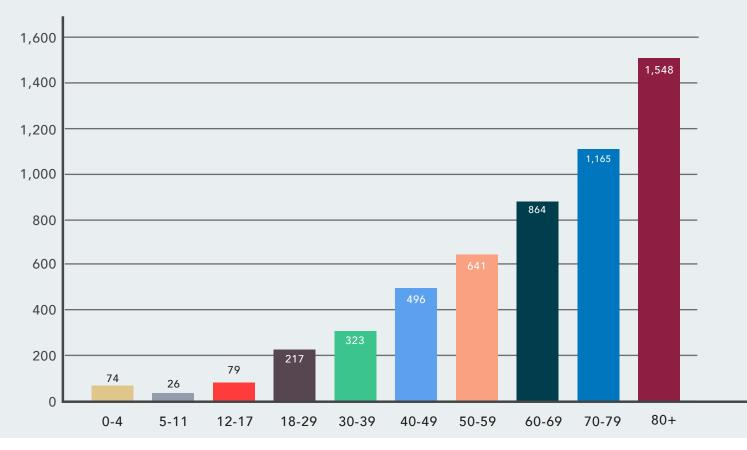


## COVID-19 Hospitalizations by Age

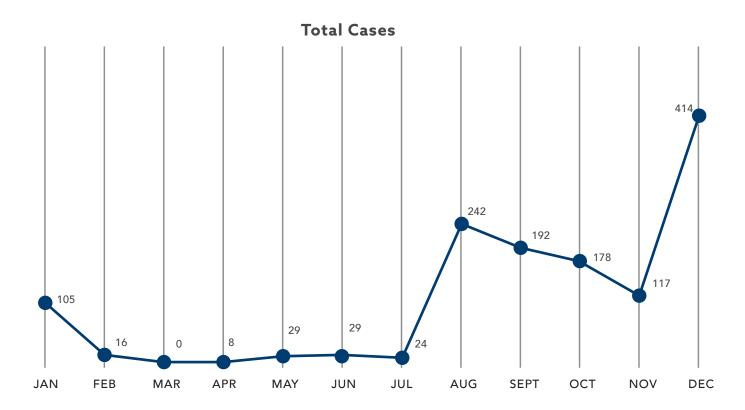
### **Total Hospitalizations:** 4,802



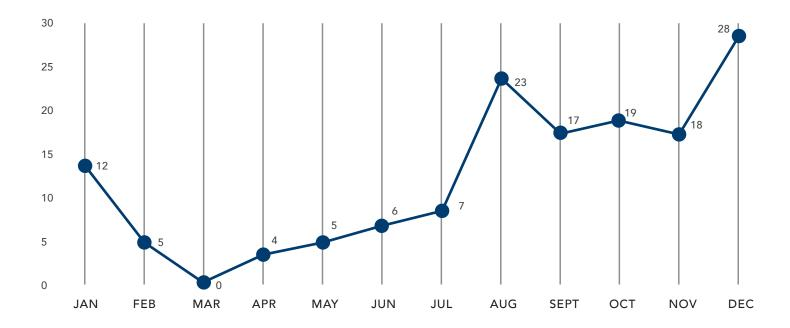
#### Hospitalization Rate per 1,000: 5,433



## COVID-19 Long-term Care Facilites

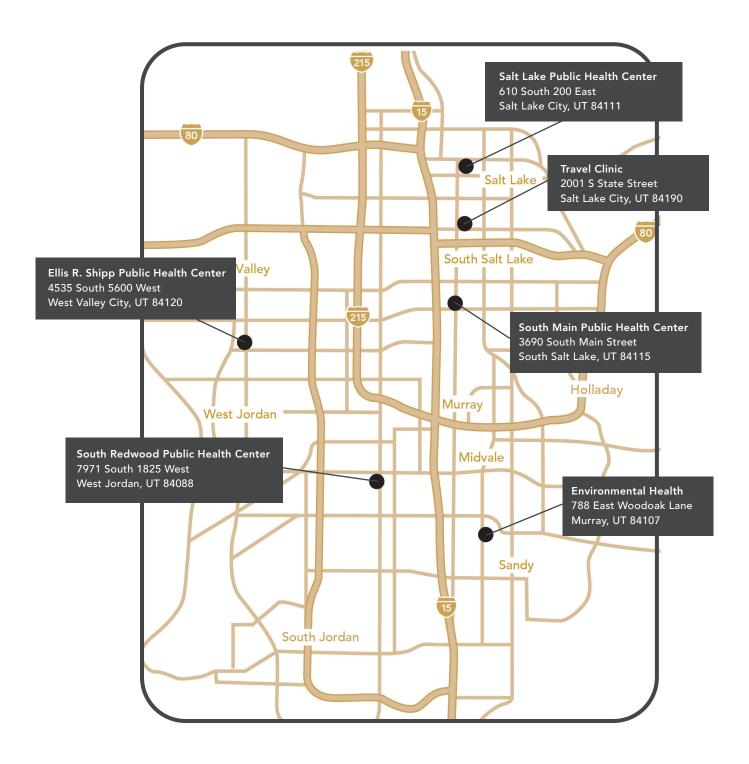


Outbreaks



### Salt Lake County Health Department

# Facilities







Salt Lake County Health Department promotes and protects community and environmental health.

www.SaltLakeHealth.org