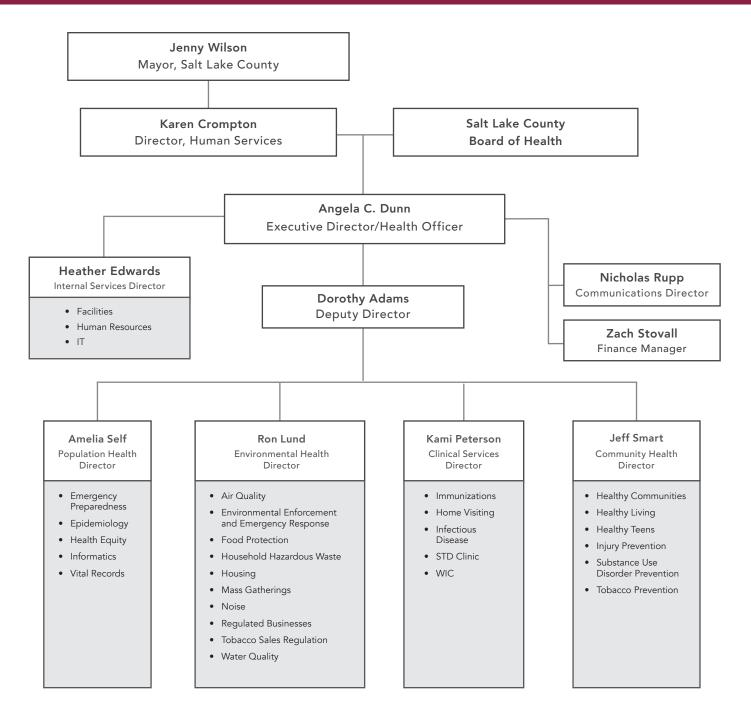


2022 ANNUAL REPORT



2022 ORGANIZATION

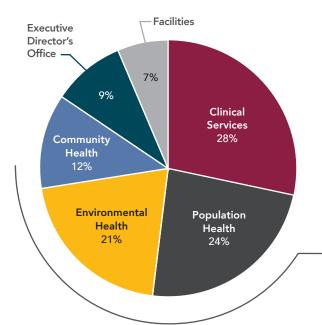




BOARD OF HEALTH

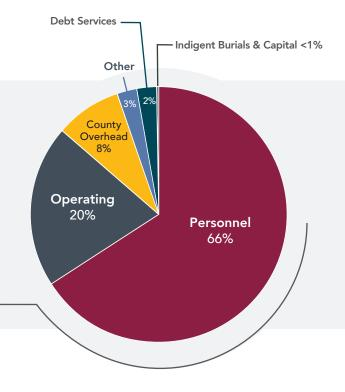
Stacey Bank Michele Corigliano 1st Vice Chair Rylee Curtis Kalina Duncan Chair Dan Eckersley Ann Granato Kencee Graves Roderic Land Pimmie Lopez Leticia Medina 2nd Vice Chair Mollie Nordgren Dan Poulson Mimi Shen Marcus Stevenson Mike Weichers

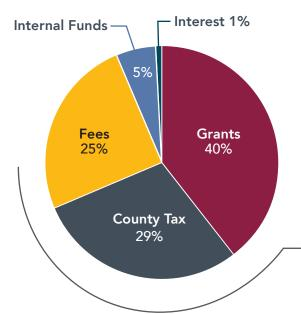
FINANCES



EXPENSES		
Clinical Services	\$16,779,821	28%
Population Health	\$14,108,053	24%
Environmental Health	\$12,285,373	21%
Community Health	\$7,090,796	12%
Executive Director's Office	\$5,516,901	9%
Facilities	\$3,897,118	7%
Total	\$59,678,061	100%

EXPENSES		
Personnel	\$39,400,955	66%
Operating	\$12,161,438	20%
County Overhead	\$5,071,430	8%
Other	\$1,529,007	3%
Debt Service	\$1,377,255	2%
Indigent Burial	\$99,200	<1%
Capital	\$38,778	<1%
Total	\$59,678,063	100%





INCOME		
Grants	\$24,667,615	40%
County Tax	\$18,161,795	29%
Fees	\$15,624,994	25%
Internal Funds	\$3,396,885	5%
Interest	\$442,570	1%
Total	\$62,293,859	100%



Air Quality

Emissions



Facilities in Salt Lake County 466



Technicians 1,690



Vehicles Tested 807,403



Vehicles that failed initial test: 23,000 (2.8%)

VRRAP

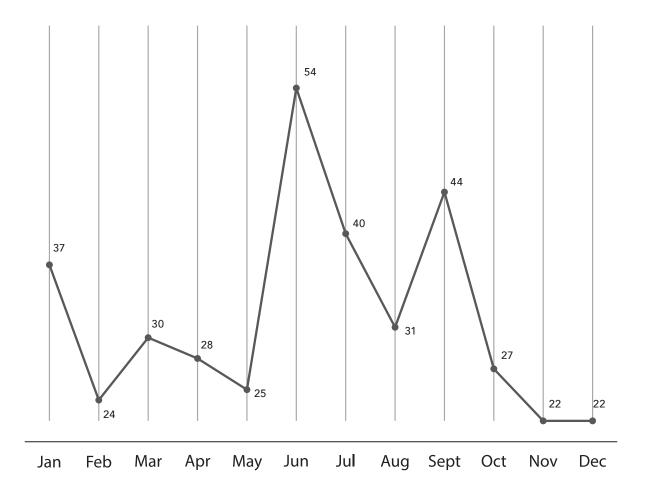
Vehicle Repair and Replacement Assistance Program

133
53
\$735
44
8
\$5,000

Complaints & Reports

Solid fuel burning complaints	47
Fugitive dust complaints	12
Vehicle idling complaints	4
Smoking vehicles reported	1,111
Smoking vehicle letters issued	479

EMERGENCY RESPONSE



Total calls in 2022: 384

EPIDEMIOLOGY

Disease	2020	2021	2022
COVID-19	107,573	135,522	143,898
Chlamydia	5,357	5,775	5,707
Gonorrhea	1,945	2,298	1,956
Influenza (hospitalized)	477	49	919
Tuberculosis (latent)	346	434	612
Hepatitis C (chronic)	480	778	566
Syphilis	136	207	278
Campylobacteriosis	131	175	209
Streptococcal disease (invasive Group A)	115	133	154
Salmonellosis	110	118	143
Мрох	N/A	N/A	140
Streptococcus pneumoniae (invasive)	75	92	109
Streptococcal disease (invasive Group B)	103	104	106
Hepatitis C (acute)	50	113	99
Pertussis	61	62	93
Shiga toxin-producing E-coli (STEC)	60	72	88
Giardiasis	63	83	82
HIV (new)	69	61	81
Cryptosporidiosis	40	35	73
Hepatitis B (chronic)	60	56	50
Cryptosporidiosis	40	35	73
Hepatitis B (chronic)	60	56	50



SLCoHD implemented new case definitions in 2022 to be consist with CDC criteria; therefore case counts may vary from previous years' reports.



FOOD PROTECTION

Routine inspections	5,140	
Complaint investigations	834	
Plan review approvals	186	
Foodborne illness investigations	24	
Permitted establishments	4,941 (319 of these are mobile)	
Temp event permits	1,216	
Temp event inspections	1,011	
Mass gathering permits	153	
Mass gathering inspections	148	
Residential childcare inspections	127	*Ins Leg dep
"Out of County" food truck inspections	102*	req uni



Inspected for free as Utah Legislature prohibits local health departments from charging fees or requiring permits for mobile food units permitted in other jurisdictions.

HEALTHY LIVING

Asthma Program

Asthma program participants	40
Percent reporting improved asthma control	90%
Average reduction in ER visits	76%
Average reduction in hospitalizations	85%

Healthy Lifestyles



Total participants: 2,226 New participants this year: 364 Enrollment increase from 2021–2022: 1.04%



YouTube channel views: 12,551 Podcast downloads: 2,727 Workshop education hours: 5,439

Personal health assessments completed: 1,653 Medical exams received: 1,319 COVID booster records received: 903 Flu vaccine records received: 767





Utah Food Bank donations:

\$423

8 SERVICE HOURS

worth \$3,003 in goods and services



Units of blood donated: 25 (impacting 75 patients) Pairs of shoes donated: 467 Homeless resource center bags: 75+ (made by 67 participants) Participants trained as QPR gatekeepers: 254

HEALTHY LIVING

Lead Poisoning Prevention

Home visits	40 (27 to refugee homes)
Children with lower blood lead levels after visit	87.50%
Referrals made for lead removal	111
Participating clinics increase in children's blood lead testing	260% (capillary) and 405% (venous)

Park Rx

Park Rx Days participants	511
Park Rx Days teams	273
Clinics trained to prescribe physical activity	7



TOP Star	
Endorsed early childhood educations centers	77
Children impacted at those centers	~3,500



HOME VISITING

Targeted Case Management home visits	2,646
Children screened for developmental delays	373
Physical delays found	63
Social/emotional delays found	28
Children with delays severe enough to qualify for early intervention and are receiving services	27

Families that received education on the importance of placing their infant on its back to sleep:

2,883

279 (9%) did not place their child on their back to sleep prior to the intervention.



Nurse-Family Partnership (NFP) clients: 177 NFP home visits: 2,211



Parents as Teachers (PAT) clients: 228 PAT home visits: 2,858

Women screened for postpartum depression:

2,967

315 screened positive and were referred for mental health services; 59 followed through with the referral and received care.

HOUSEHOLD HAZARDOUS WASTE

POUNDS OF HHW DISPOSED OF RESPONSIBLY:







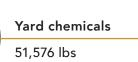
0


Automotive fluids and batteries 141,819 lbs















HOUSING

COMPLAINTS	INVESTIGATED: 872

Housing 620	Chemically contaminated properti 13	es	Encampment 239
Chemically contan	ninated properties closed to entry	325	
Decontamination p	permits issued	322	
Encampment/Deb	ris complaints received	552	
Cleanups conduct	ed	239	
Vector control con	nplaints	46	

IMMUNIZATIONS

Location	Services Provided	Routine Vaccines Given	Staff Members
Ellis R. Shipp	14,408	12,402	8
Salt Lake	13,050	10,833	6.5
Southeast	13,921	11,796	5.5
South Main	13,269	9,814	4.5
South Redwood	6,140	4,876	5.25
Travel Clinic	6,791	4,434	4.75
Outreach Events	12,372	12,227	2.75
TOTAL	79,951	66,382	37.25



COVID vaccines (all locations): 78,873

Services provided includes tuberculin skin testing, vaccine exemption education and certification, vaccine record requests and translations, and vaccine card replacements.

INFECTIOUS DISEASE

Tuberculosis

Active cases	28
Contacts evaluated (tested/treated when applicable)	101
Class B1 refugees evaluated	16
Class B2 refugees evaluated	12
Gateway cases that required additional investigation	53
Mycobacteria atypical cases	13

Creutzfeldt-Jakob Disease (CJD)

Cases confirmed	15
Contacts evaluated (tested/treated when applicable)	1

Perinatal Hepatitis B

New cases investigated

Hepatitis B	
Hepatitis B (acute) cases investigated	30
Hepatitis B (chronic) cases investigated	196
Hepatitis B (perinatal) cases investigated	1
Hepatitis C (acute) investigated	129
Hepatitis C (chronic) investigated	1,169

58



INJURY PREVENTION

Child Passenger Safety	Total	Spanish Speaking
Car seat appointments	673	278
Car seats checked	512	210
Children arrived to class without a car seat	328	206
Car seats distributed	886	388

People provided car seat education:



850 adults 381 Spanish speaking



for 842 children 372 Spanish speaking

5



and 136 unborn children 46 Spanish speaking

Stepping On

Workshops (weekly for 7 weeks) taught

Workshop participants

52 44 completed all 7 weeks



Suicide PreventionPeople trained in Question Persuade Refer (QPR) by
the SL Suicide Prevention Coalition1,280

Naloxone units distributed

379



Temporary noise permits issued: 237

Noise complaints received: 314

OUTREACH



BeWise clients coached	760
Community-based coalitions supported	12
Youth/young adults (10–20) receiving comprehensive sex education programs through contracted community partners	62
Youth (12–18) reached with abstinence-based sex education through contracted community partners	56

REGULATED BUSINESSES

Business Type	Facilities Permitted	Facilities Inspected	Complaints Received
Body art	492	417	15
Cosmetology	2,353	1,992	55
Lodging	160	147	77
Massage	605	135	4
Schools	364	203	5
Tanning	47	46	4

STD CLINIC AND PREVENTION

Test Provided

Chlamydia/Gonorrhea	1,785
HIV	1,525 in-clinic and 270 outreach
Syphilis	1,309
Mycoplasma Genitalium	212
Herpes	385
Hepatitis C	75
Hepatitis B	69

PrEP clients

Condoms distributed 7,370



TOBACCO PREVENTION AND REGULATION

Prevention and Cessation

Trainings to healthcare professionals	19 trainings provided to 349 participants, 199 of whom are providers (can prescribe cessation medication)
Multiunit housing complaints addressed	29
No-smoking signage provided to businesses	247
Secondhand smoke policies created or updated	18
Sales Regulation	
Tobacco retailers (general)	546
Tobacco retailers (specialty)	97
Compliance checks	1,190
Underage sales observed	128 (10.8% sales rate)
Product inspections	254*
Product violations	14*

*This component of the program was only operational for part of 2022

ERTIFICATE OF LIVE BIRTH

THE OF VIEAL RECORD

VITAL RECORDS

Births in SLCo	18,795
Deaths in SLCo	9,157
Stillborn/Fetal deaths in SLCo	101
Birth Certificates provided	39,039
Death Certificates provided	69,003
Certificates provided at no cost to people experiencing homelessness	1,165
Marriage or Divorce Abstracts provided	1,166
Amendments/Paternities processed	1,179



WATER QUALITY

Drinking Water

System inspections	16
Public complaints investigated	11
System consultations	4
Samples collected	152
Wastewater	
Subdivisions approved	280
Onsite systems in SLCo	7,607
Onsite systems approved	11
Onsite systems inspected	30
Swimming Pools	
Public pools in SLCo	1,291 (38 new this year)
Routine inspections	1,222
Public complaints investigated	89
Service requests from pool water samplers	903 (majority improper chlorine levels)
Pools closed	204
Water samples processed	6,144
Water samples failed	309 (5%)



Monthly average of new clients enrolled in WIC	259
Food benefits redeemed annually	\$9,480,421



FACILITIES



Ellis R. Shipp Public Health Center 4535 South 5600 West West Valley City, UT 84120



South Main Public Health Center 3690 South Main Street South Salt Lake, UT 84115



Environmental Health 788 East Woodoak Lane Murray, UT 84107



South Redwood Public Health Center 7971 South 1825 West West Jordan, UT 84088

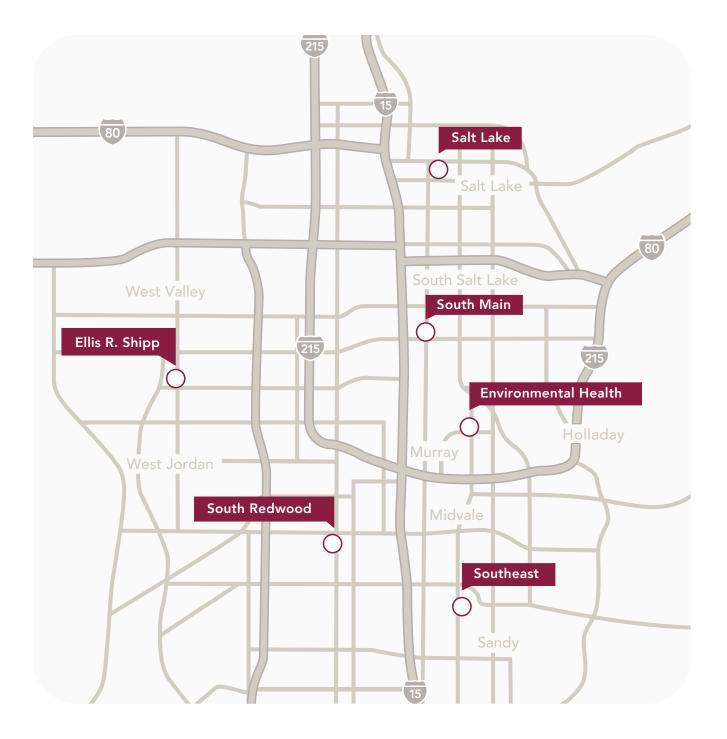


Salt Lake Public Health Center 610 South 200 East Salt Lake City, UT 84111



Southeast Public Health Center 9340 South 700 East Sandy, UT 840705

FACILITIES



2022 Annual Report | 21





Salt Lake County Health Department promotes and protects community and environmental health.

www.SaltLakeHealth.org