

Planning for the West Bench Oquirrh View Opinion Survey #1 Summary

1/10/2020



TRANSPORTATION



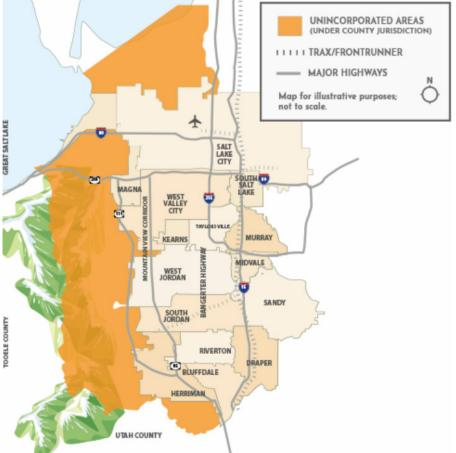


Oquirrh View Survey #1 Summary

Salt Lake County (SLCo) is Growing. How we plan for it matters and public input is critical.

More than 1.2 million people call the Salt Lake Valley home. By 2065, Salt Lake County will add 600,000 more residents, many of whom will settle along the West Bench. Salt Lake County is preparing the General Plan for the unincorporated West Bench (areas outside city boundaries) as required by State law.

In an effort to facilitate public input, SLCo provided and online survey to residents of the County. The survey participants were asked a series of ten questions regarding developmental priorities. 2,524 residents responded to the survey. This document is a summary of the survey responses.







Question 1 As the west bench develops over time, how concerned are you about the following issues?

Survey recipients were asked to rate their level of concern for a variety of topics related to growth and development along the West Bench in Salt Lake County.

The level of concern was based on a scale from one to five. One being "not at all concerned" followed by, "not very concerned", "somewhat concerned", "very concerned", and "extremely concerned".

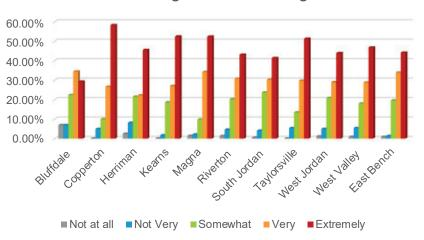
The topics were: jobs & the economy, water, air quality, education, energy, parks & trails, housing & cost of living, disaster resilience, traffic & transportation, quality communities, and natural recreation areas (11 Total).

The top three topics on average were air quality, housing & cost of living, and traffic & transportation (see graphs).

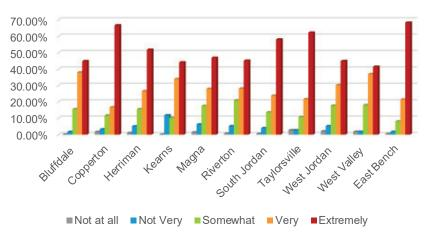
Each of the graphs exemplify a topic and participant selection percentage by city/township.



Housing & Cost of Living










Question 2 Over the next 10 years, what do you think are the TOP three issues facing the Salt Lake Valley?

Options:

Jobs & the Economy, Water, Air Quality, Education, Energy, Parks & Trails, Housing & Cost of Living, Disaster Resilience, Traffic &Transportation, Quality Communities, Natural Recreation Areas (11 Total)

Survey Response by City/Metro Township



*Highest ranking left to right

Top Four Responses



Question 3 Thinking about future development along the valley's West Bench, how important are each of the following to you?

	Bluffdale	Copperton	Herriman	Kearns	Magna	Riverton
Participating Population	58	60	961	59	143	153
Development patterns that	t are suburban i	n nature (single fa	mily lots) and sepa	arated from comm	ercial business	
Not at all	2%	5%	1%	5%	5%	1%
Not Verv	10%	2%	4%	12%	6%	5%
Somewhat	22%	22%	10%	29%	13%	20%
Very	29%	38%	27%	37%	42%	28%
Extremely	36%	33%	58%	17%	35%	46%
_						
Development that incorpo	rates a mix or va	ariety of residentia	l, retail, commerci	al, and recreation	areas together	
Not at all	7%	7%	10%	0%	9%	6%
Not Very	19%	10%	17%	17%	12%	19%
Somewhat	28%	43%	29%	37%	36%	39%
Very	36%	22%	27%	29%	27%	22%
Extremely	10%	18%	16%	17%	15%	14%
,						
Access to transportation o	ptions other that	n a personal vehic	le for travel (bus,	light rail, bike lan	es, etc.)	
Not at all	3%	3%	6%	0%	6%	7%
Not Very	12%	2%	12%	2%	12%	10%
Somewhat	29%	23%	24%	34%	33%	27%
Very	28%	35%	29%	27%	29%	31%
Extremely	28%	37%	29%	37%	20%	24%
-						
Jobs within 15 minutes or	less from your p	lace of residence				
Not at all	7%	8%	9%	0%	8%	9%
Not Very	19%	12%	24%	12%	14%	18%
Somewhat	33%	47%	35%	44%	38%	44%
Verv	38%	22%	20%	25%	30%	18%
Extremely	3%	12%	12%	19%	10%	11%
-						
Neighborhoods that appea	al to a variety of	household sizes, a	ages, and incomes	5		
Not at all	16%	7%	10%	2%	4%	7%
Not Very	17%	5%	19%	8%	12%	14%
Somewhat	22%	25%	37%	24%	21%	35%
Very	33%	37%	22%	47%	39%	35%
Extremely	12%	27%	13%	19%	24%	10%
-						
Development of a western	Bonneville Sho	oreline Trail (BST)	for recreation alo	ng Oquirrh Mount	ains	
Not at all	3%	5%	6%	0%	8%	8%
Not Very	16%	12%	15%	8%	10%	17%
Somewhat	34%	33%	37%	42%	31%	41%
Very	22%	20%	23%	42%	30%	23%
Extremely	24%	30%	19%	7%	21%	11%

Question 3 Thinking about future development along the valley's West Bench, how important are each of the following to you?

	South Jordan	Taylorsville	West Jordan	West Valley	East Bench	Total
Participating Population	198	37	441	111	224	2,524
Development patterns th	at are suburban ir	n nature (single fa	mily lots) and sep	arated from comm	ercial business	
Not at all	8%	5%	2%	4%	21%	4%
Not Very	12%	11%	7%	15%	25%	8%
Somewhat	19%	30%	20%	32%	22%	17%
Verv	34%	35%	40%	31%	19%	31%
Extremely	27%	19%	31%	19%	13%	40%
Development that incorp	orates a mix or va	riety of residentia		ial, and recreation	areas together	
Not at all	8%	3%	7%	3%	5%	8%
Not Very	13%	5%	10%	13%	8%	14%
Somewhat	24%	32%	32%	35%	25%	31%
Very	37%	41%	34%	34%	34%	30%
Extremely	19%	19%	17%	15%	28%	17%
Access to transportation	options other that	n a personal vehi	cle for travel (bus	, light rail, bike lar	nes, etc.)	
Not at all	3%	0%	2%	4%	1%	4%
Not Very	7%	8%	11%	7%	2%	10%
Somewhat	21%	24%	28%	18%	14%	24%
Very	33%	35%	35%	45%	26%	31%
Extremely	36%	32%	24%	26%	57%	31%
Jobs within 15 minutes o	r less from your pl	ace of residence				
Not at all	3%	0%	4%	3%	4%	7%
Not Very	13%	22%	18%	13%	8%	18%
Somewhat	37%	41%	39%	39%	29%	37%
Very	28%	16%	29%	32%	34%	25%
Extremely	19%	22%	10%	14%	25%	13%
Neighborhoods that appe	eal to a variety of l	nousehold sizes,	ages, and income			
Not at all	5%	0%	3%	4%	2%	6%
Not Very	11%	3%	14%	5%	6%	14%
Somewhat	31%	19%	37%	29%	21%	32%
Very	40%	57%	31%	46%	38%	31%
Extremely	14%	22%	15%	16%	33%	16%
Development of a wester	1		i l			
Not at all	4%	8%	5%	3%	3%	5%
Not Very	14%	14%	19%	9%	8%	14%
Somewhat	38%	43%	35%	42%	36%	36%
Very	30%	24%	26%	32%	33%	26%
Extremely	14%	11%	16%	14%	21%	18%



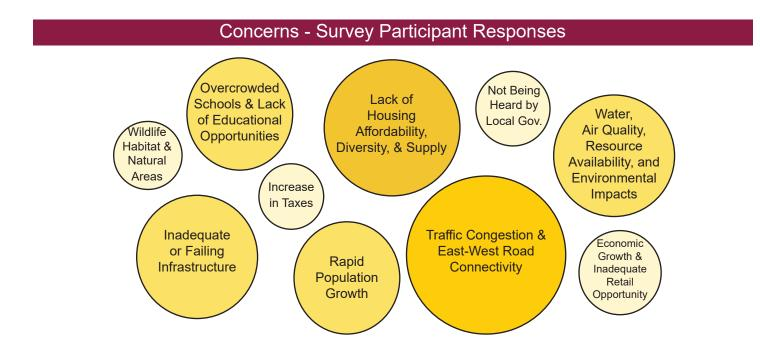
Question 4

What other priorities or factors do you think Salt Lake County should consider when planning for future development along the west bench?

What We Heard

Question 4 allowed survey participants to express their concerns, ideas, and priorities in regards to future development along the west bench in an open response format. Of the 2,524 survey participants, 1,268 responded to Question 4.

The responses were examined to quantify the amount of times certain concerns were referenced in survey comments. The results are shown below.



*The size of the circle reflects the number of people with a similar concern.

Topic Reference Count 529 Traffic Congestion & East-West Road Connectivity Lack of Housing Affordability, Diversity, & Supply 264 Inadequate or Failing Infrastructure 172 168 Water, Air Quality, Resource Availability, and Environmental Impacts 133 Rapid Population Growth 133 Overcrowded Schools & Lack of Educational Opportunity Economic Growth & Inadequate Retail Opportunity 32 Not Being Heard by Local Gov. 29 Wildlife Habitat & Natural Areas 19 15 Increase in Taxes

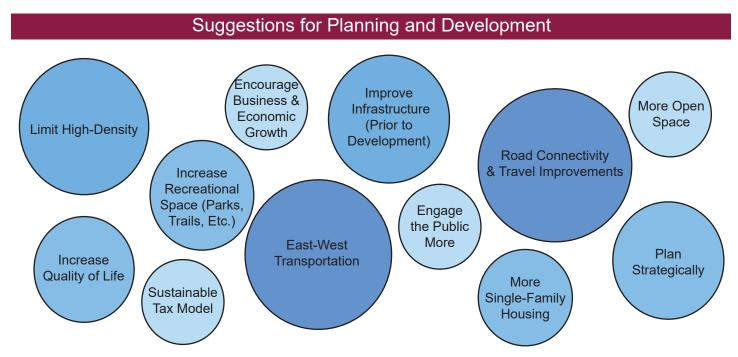


Question 4 What other priorities or factors do you think Salt Lake County should consider when planning for future development along the west bench?

What We Heard

Question 4 allowed survey participants to express their concerns, ideas, and priorities in regards to future development along the west bench in an open response format. Of the 2,524 survey participants, 1,268 responded to Question 4.

The responses were examined to quantify the amount of times certain suggestions were referenced in survey comments. The results are shown below.



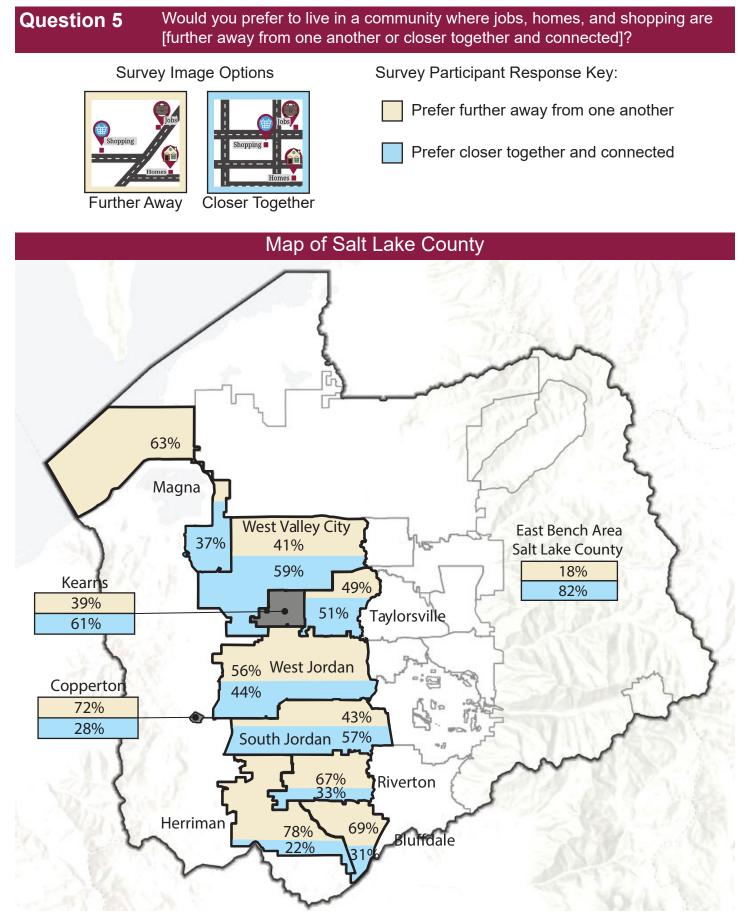
*The size of the circle reflects the number of people with a similar want/goal for development.

Topic Reference Count

- 286 Road Connectivity & Travel Improvements
- 240 East-West Transportation
- 195 Limit High-Density Housing
- 172 Improve Infrastructure (Prior to Development)
- 97 Plan Strategically
- 80 Increase Recreational Space (Parks, Trails, Etc.)
- 72 Increased Quality of Life
- 59 More Single-Family Housing
- 34 More Open Space
- 32 Encourage Business & Economic Growth
- 32 Engage the Public More
- 30 Sustainable Tax Model

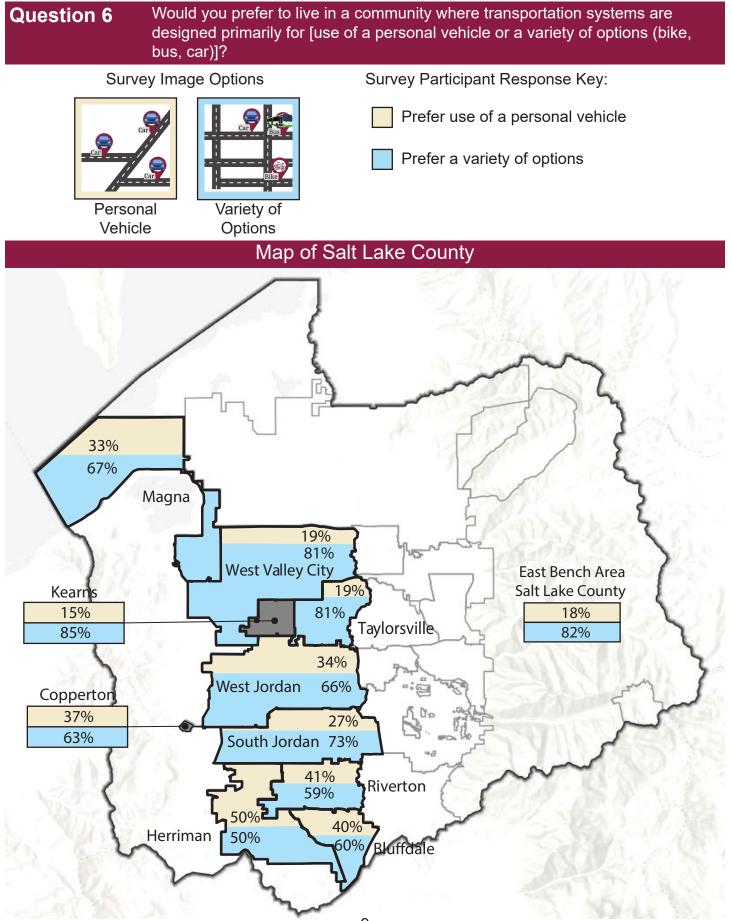


Oquirrh View Survey #1 Summary





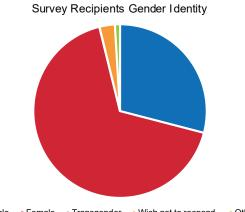
Oquirrh View Survey #1 Summary





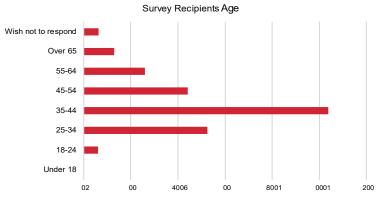
Survey Demographics

Question 7: Do you	ı identify as:
Male	733
Female	1,694
Transgender Wish not to respond	 70
Other	24





Question 8: What i	s your current age?	
Under 18	2	Wish not to res
18-24	62	Ov
25-34	526	
35-44	1,038	· · ·
45-54	441	;
55-64	261	
Over 65	130	
Wish not to respond	64	Und



Alta	0	Murray	14
Bluffdale	58	Riverton	153
Brighton	2	Salt Lake City	90
Copperton	60	Sandy	29
Cottonwood Heights	17	South Jordan	198
Draper	13	South Salt Lake	6
Emigration	3	Taylorsville	37
Herriman	961	West Jordan	441
Holladay	6	West Valley	111
Kearns	59	White City	2
Magna	143	Outside SLCo	44
Midvale	16	Wish not to respond	35
Millcreek	26		